Raul Pacheco-Vega, PhD

Understanding and solving intractable resource governance problems.

- About Me
 - o <u>CV</u>
- <u>Blog</u>
- Contact
- In the Press
- Miscellanea
 - Blog posts about my research
 - Higher education and academia
 - Public administration, public policy and public management research
 - Research methods
- My Research
 - Conferences and Talks
 - o Current projects
 - <u>Exploring models of electronic wastes governance in the United States and Mexico:</u>
 <u>Recycling, risk and environmental justice</u>
 - <u>The Collaborative Resource Governance Lab (CoReGovLab)</u>
 - Water Conflicts in Mexico: A Multi-Method Approach
 - Past projects
 - Publications and scholarly output
 - Research Interests
- Publications
- Resources
 - Academic Writing (#AcWri)
 - Writing a research paper, book chapter or dissertation/thesis chapter
 - Literature Reviews
 - My Reading Notes of Books
 - Note-Taking Techniques
 - Organization and Time Management
 - Planning and Processing Protocols
 - Reading Strategies
 - Resources for Educators
 - Resources for Graduate Students
 - Writing a Doctoral (PhD) Dissertation
 - Resources for Undergraduate Students
 - o Social Media in Academia
 - Surviving and Thriving in Academia
 - Teaching Public Policy, Public Administration and Public Management
 - The Everything Notebook
- <u>Teaching</u>
 - Academic year 2012-2013
 - o Fall 2015
 - Regional Development (Fall 2015)
 - State and Local Government (Fall 2015)
 - o Fall 2016
 - Public Policy Analysis (Fall 2016)
 - Regional Development (Fall 2016)
 - Fall 2018
 - Public Policy Analysis (Fall 2018)
 - o Spring 2016
 - Public Policy Analysis (Spring 2016)
 - <u>Summer 2011</u>

- POLI 351 Environmental Policy and Politics (Summer Session 2011)
- Winter 2009
 - POLI 352 Comparative Politics of Public Policy (Term 2)
 - POLI 375A Global Environmental Politics (Term 2)
- Winter 2010
 - POLI 350A Public Policy (Term 2)
 - POLI 351 Environmental Policy and Politics (Term 1)
 - POLI 375A Global Environmental Politics (Term 2)
- Winter 2011
 - POLI 332 Latin American Environmental Politics (Term 2, Spring 2012)
 - POLI 350A Public Policy (Term 1, Sep-Dec 2011)
 - POLI 375A Global Environmental Politics (Term 1, Sep-Dec 2011)
- Log in

Search	
--------	--

Finding the most relevant information in a paper when reading: A three-step method (the AIC technique)

It occurred to me as I was <u>writing my blog posts on reading strategies</u> that some people may wonder *how to find the most relevant information when reading*. I had tweeted about it, but I hadn't actually written about it. So, I thought I'd write about how I work to find the most relevant information when I'm reading a paper. This applies to articles, book chapters, reports and books. I use a three-step process (and I focus on 3 main elements of a paper) which I call the **AIC content extraction**.

First off, while many people will recommend *reading the abstract first*, I don't necessarily agree that it should be the **major** source of information. I have found that many abstracts are so constrained by space (100-150 words) that they rarely relay exactly the content of the paper (which ends up being much richer than the abstract posited). I think *we always should read abstracts*, but be somewhat skeptic of whether they will provide us with the full description of what the paper is about. I wouldn't <u>write a rhetorical precis</u> based on an abstract, for example!

I do, however, expect that **the introduction to a paper will tell me, by the second or third paragraph, what the paper is about.** For example, below I noted that the introductory paragraph of a paper on industrial restructuring in the beer industry in Canada tells us the **context** and the **reason for the paper.**





I like this model of introduction: context, what explains phenomenon. HOWEVER, some puzzles remain. Hence this paper

15 7:54 PM - Jan 3, 2017

See Dr Raul Pacheco-Vega's other Tweets

Note 3 explanatory elements within the paper:

- What is the context of this research? Why are the authors doing it?
- What explains the phenomenon they are studying?
- The "BUT THIS IS WHY WE'RE DOING THIS" the WHY that explains what the paper will tackle and the reasons for it.

Some authors will provide then a detailed description of what the paper is about (methodology, research methods, data description, etc.), as shown below.




Replying to @raulpacheco

Then next paragraph explains "this paper explains X phenomenon through a study of Y and Z compared" then, data.

1 8:11 PM - Jan 3, 2017

See Dr Raul Pacheco-Vega's other Tweets

Other papers will provide you with a summary of Context, Rationale, Method, and Findings within the first few paragraphs, as this paper on the nexus between voluntary and non-profit research and policy studies' scholarship by Dr. David Carter and Dr. Chris Weible shows.



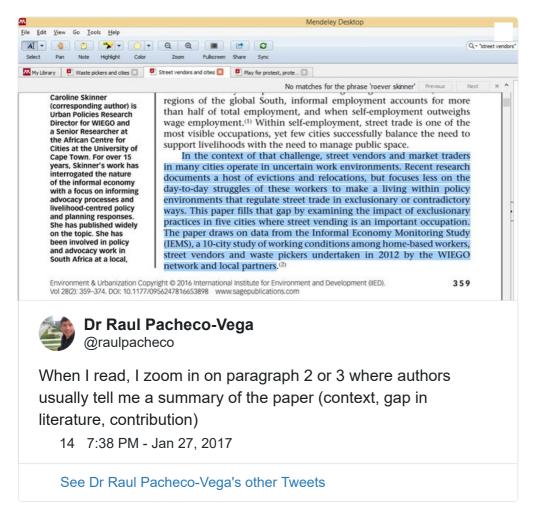


.@chris_weible & @DCarterSLC offer great example on how to read/write. Paragraph 1 context, 2 what article is about

4 7:36 PM - Jan 8, 2017

See Dr Raul Pacheco-Vega's other Tweets

I always zoom in on the introduction because that's where I expect that the paper authors' will set up the entire manuscript. I look for a summary of the paper (again, looking at the context for why this research is needed, the gap in the literature, and what the contribution of the paper is).

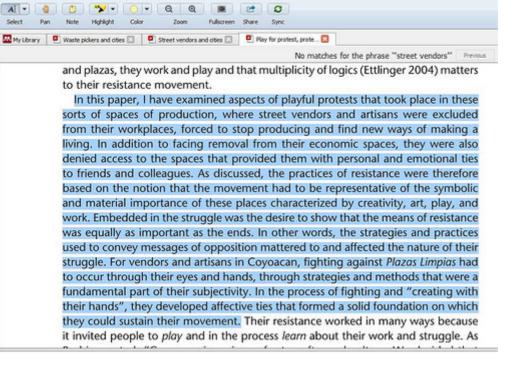


One of the suggestions that many scholars and academic writing coaches offer is that one should read at least the following elements if one is in a rush.

- The abstract.
- The introduction.
- The conclusion.

I tend to agree, which is why I suggested that this is a three elements/steps method, though in methodological papers, I tend to focus more on the actual application of the method. But I **always** expect that the *abstract*, *introduction* and *conclusion* will follow a storytelling model and that they will provide me with a broad overview of what the paper is about (this suggestion applies obviously to larger-size manuscripts, like books).

In the **conclusion** of a paper, I always expect to find a summary of what's been done and how, as Dr. Veronica Crossa does in this paper on varying strategies that street vendors used in Mexico City's Coyoacan to resist removal and eviction.



Note that Dr. Crossa summarizes the entire paper in the first few sentences of one of the concluding paragraphs, but provides additional context and insights further down.

I find that applying this three-step method (Abstract, Introduction and Conclusion) gives me at least the bare bones of an understanding of a paper. I absolutely do NOT recommend skipping the middle of the paper (methods, data, results, argument), but at least these three elements may provide a tool to decide on whether to do a <u>detailed memorandum</u> on the paper, whether to simply write <u>a rhetorical precis</u>, and what kind of information to look for throughout the paper for your <u>Conceptual Synthesis Excel Worksheet</u>.

Mendeley Desktop

Posted in academia.

Tagged with AIC, reading, reading strategies.

No comments

By Raul Pacheco-Vega – January 28, 2017

0 Responses

Stay in touch with the conversation, subscribe to the RSS feed for comments on this post.

Leave a Reply	
Some HTML is OK	//
	Name (required)
	Email (required, but never shared)



« <u>Literature reviews</u>, <u>annotated bibliographies and conceptual synthetic tables</u> <u>Different reading strategies II:</u> <u>Engaging at the meso-level</u> »

Subscribe



About Raul Pacheco-Vega, PhD

I am an Assistant Professor in the Public Administration Division of the Centre for Economic Research and Teaching, CIDE (Centro de Investigacion y Docencia Economicas, CIDE, AC) based out of CIDE Region Centro in Aguascalientes, Mexico. My research is interdisciplinary by nature, although I consider myself more of a political scientist and geographer, as those [...]more →

Find Me Online

My Research Output

- Google Scholar Profile
- E-mail
- Academia.Edu
- ResearchGate
- Mendeley
- ORCID

My Social Networks

- Twitter
- Facebook
- Google Plus
- LinkedIn
- Publons

Recent Posts

- How to write an academic CV
- Circadian rhythms and classifying tasks according to energy required
- My word for 2019: NO
- Does "writing every day" work?
- On the value of drafts

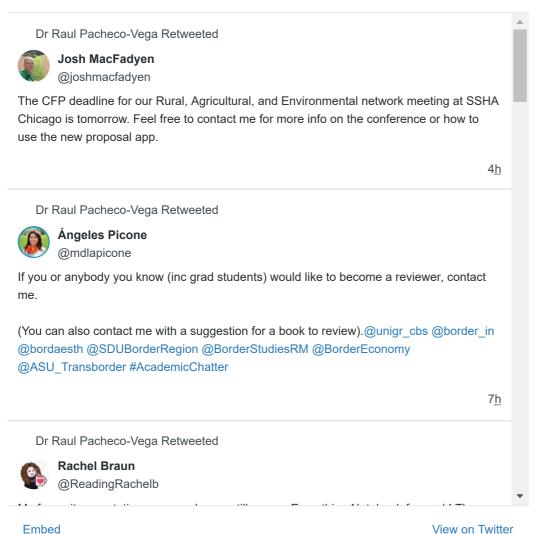
Recent Comments

- Raul Pacheco-Vega on On the importance of teaching the mechanics of doing research
- Cindi Tysick on On the importance of teaching the mechanics of doing research
- Idil on Two methods for writing a paper outline: Answering questions and listing topic sentences

- Jennifer Perry on <u>Online resources to help students summarize journal articles and write critical reviews</u>
- PJ on Move Every Paper Forward Every Day (MEPFED) vs Work on One Project Each Day (WOPED)

Follow me on Twitter:





Proudly powered by WordPress and Carrington.

Carrington Theme by Crowd Favorite